
Instruction manual

Slimdust mat SLD - 600 , SLD - 1200

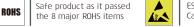
- 1. Specification
- 2. How to install
- 3. How to clean
- 4. Caution

1. Specification



<Structure>

Product Name: SlimDust Mat Model Name: SLD-1200 Size: 1.2m(W)x10m(L)x0.65mm(thickness) 0.6m(W)x10m(L)x0.65mm(thickness) Material: Urethane, PET Color: Gray, Blue




ESD Features : 10⁸0 Can also be used in electronics

2. How to install



① Remove the protective film on the back and attach a part of the mat to the floor.

- (The side with the logo is the top.)
- ② Hold the back side protective film with the roll and spread it out. (about 1~2m)
- ③ Spray water on the film with the logo drawn on it.



- ④ Rub the mat with a squeegee to attach it to the floor,
- then remove the top protective film.
- ⑤ Attach line tape to the edge of the mat. (mat half, floor half)
- ⁽⁶⁾ Cut and finish the line tape where it is overlaps.

※ Edge finishPrevents water from seeping into the back of the mat when cleaning.

3. How to clean



- ① Spray water mixed with neutral detergent(pH7~8) on the mat.
- ② Scrape away foreign substances on the mat with a sponge squeegee.
- ③ Remove water with a rubber squeegee.
- $\textcircled{\sc 0}$ Wipe off the collected water with a mop.
- # Once cleaning is complete, the mat's adhesiveness is restored and it can be reused immediately.
- # It can be easily cleaned using a floor scrubbers.



4. Caution

Traffic(logistic) directions. the cleaning field should be passed, in a straight.

(risk of damage while braking or accelerating sharply, sudden direction changes, U-turns.)

- ② Please lift pallet or load at least 100 mm from the floor on the mat.
- 3 Make sure that nothing that could damage the mat, such as sharp pieces or bolts, falls on the mat.
- Neutral detergent (pH 7.0 ~ 8.0) must be used.
- % If you do not use a neutral detergent, it will adversely affect the mat's adhesiveness and affect the mat's lifespan.



#715, 27, Dunchon-daero 457beon-gil, Jungwon-gu, Seongnam-si, Gyeonggi-do TEL: 031-737-2350 FAX: 031-737-2355 E-Mail: info@tabon-korea.com HOME PAGE: www.taehoon-korea.com



OR code fo

